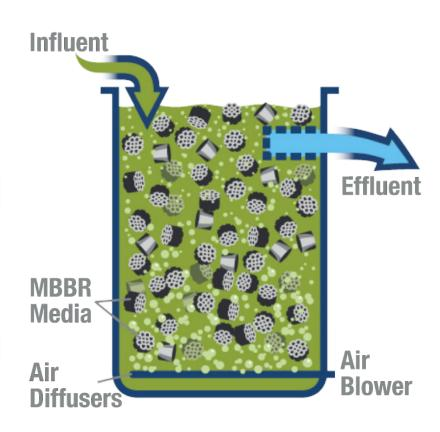


Moving Bed Biofilm Reactor (MBBR)

Moving Bed Biofilm Reactor (MBBR) processes improve reliability, simplify operation, and require less space than traditional wastewater treatment systems. This technology provides cost-effective treatment with minimal maintenance since MBBR processes self-maintain an optimum level of productive biofilm.



Additionally, the biofilm attached to the mobile bio-carriers within the system automatically responds to load fluctuations.


FEATURES:

More COD load: Up to 6~10kg/m3.d, about 2-4 times comparing with active sludge process.

More NH₃ load: Up to 1kg NH₃-N/m3.d(35 °C). Traditional active sludge process can only handle 0.1-0.3kg NH3-N/m³.d.

Core technology of QY series MBBR media








- OSpecial material to strength bio-film adhesiveness;
- O Large specific surface area, high porousness to ensure more biomass to grow;
- OUnique structure and shape design according to hydromechanics to strength three-dimensional flow dynamics of carrier in water;
- Adding hydrophilic material and other trace elements to shorten the biofilm formation time, from 3 to 15 days;
- Excellent impact strength and strong gas shear capacity;
- O Easy to install, easy to cure, less space required.

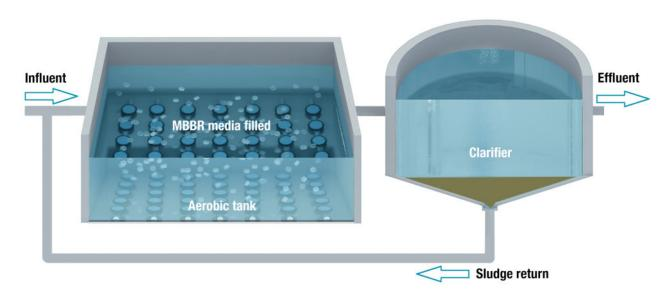
MBBR MEDIA TECHNICAL SPECIFICATIONS



Model No.	QY-PE02	QY-PE03	QY-PE04	QY-PE08	QY-PE09	QY-PE05	QY-PE38	QY-PE10
Dimensions (mm)	Ø11x7	Ø10x7	Ø16x10	Ø5x10	Ø15x15	Ø25x10	Ø25x10	Ø25x4
Hole nos.	4	5	6	8	40	19	38	64
Material	Virgin HDPE+anti-UV, hydrophilic material, FDA food grade			PS	Virgin HDPE+anti-UV, hydrophilic material, FDA food grade			
Effective Surface Area (m²/m³)	>900	>1000	>800	>3500	>900	>600	>800	>1200
Density (g/cm³)	0.96-0.98			1.02-1.05	0.96-0.98			
Packing nos. (pcs/m³)	>930000	>990000	>260000	>2000000	>210000	>118000	>118000	>210000
Porosity (%)	>85	>85	>85	>80	>85	>90	>90	>85
Dosing ratio (%)	15-68	15-70	15-67	15-70	15-65	15-65	15-70	15-65
Membrane-forming time (days)	3-15							
Nitrification efficiency (gNH ₄ -N/m³.d)	400-1200			500-1400	500-1400	400-1200	500-1200	500-1400
BOD ₅ oxidation efficiency (gBOD ₅ /m ³ .d)	2000-10000			2500-15000	2500-15000	2000-10000	2000-10000	2500-20000
COD oxidation efficiency (gCOD/m³.d)	2000-15000			2500-20000	2500-20000	2000-15000	2000-15000	2500-25000
Applicable temperature (°C)	5-60							
Lifespan (year)	>15							



MBBR MEDIA APPLICATIONS



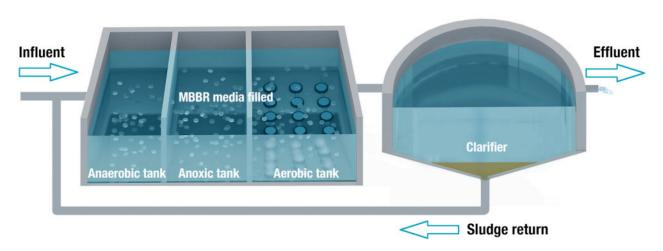
MBBR-SBR process

In SBR process, MBBR media can do

Increase processing capacity

Combine nitrification and de-nitrification in one process

Increase dissolved air efficiency



MBBR-AAO process

In AAO press, MBBR media can do

Reduce hydraulic retention time

Increase effluent water quality

Increase tolerance to load fluctuations

Improve performance in low temperature